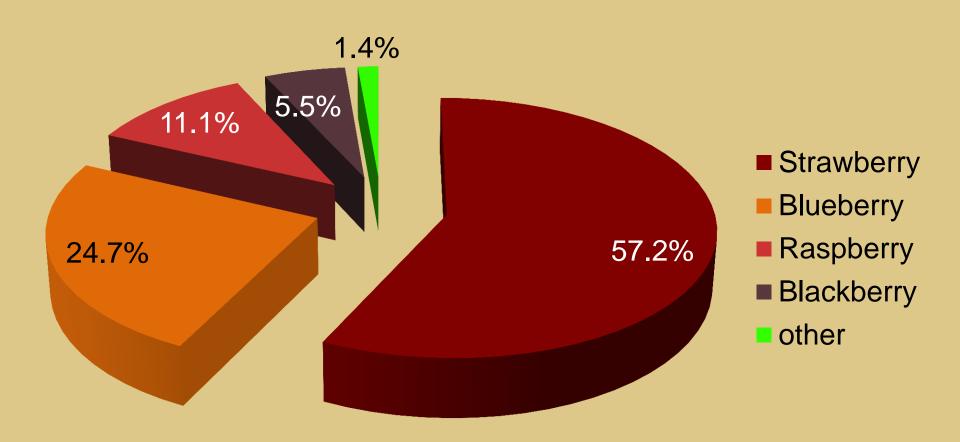
Blackberry Market Overview

Mark Gaskell, Farm Advisor UCCE - San Luis Obispo



U.S. Sales of Small Fruits - 2008



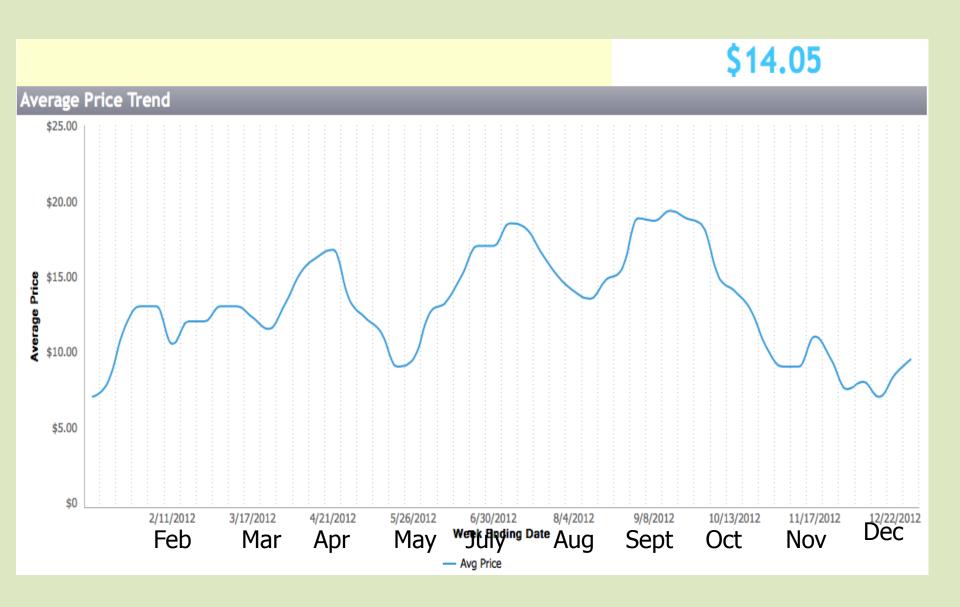
Blackberry - All US terminal markets



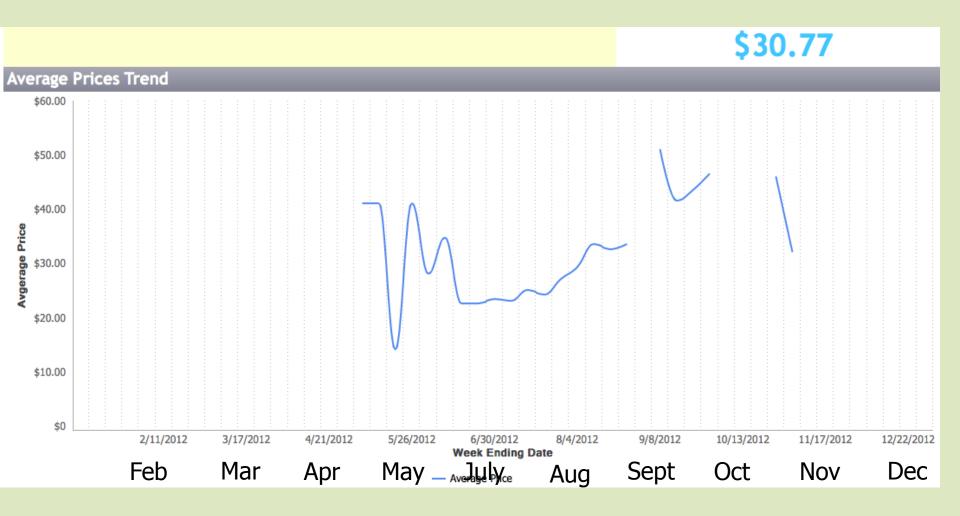
Blackberry – LA Terminal Market



Blackberry – all shipping points



Blackberry - ORGANIC - LA / SF Terminal Markets



Blackberries 2013

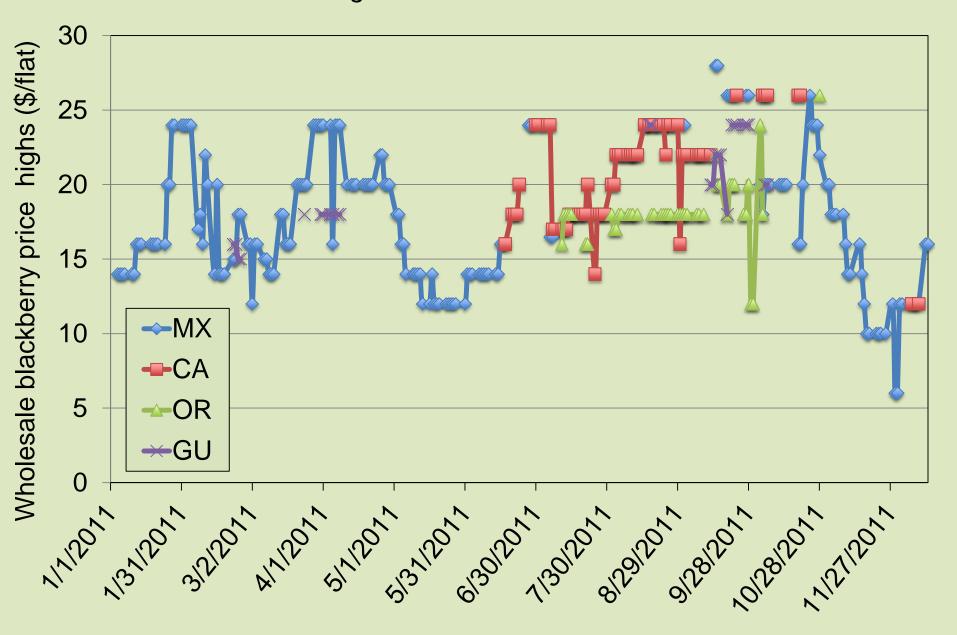
- Among Fresh Trends' top 20 most popular fruits
- younger shoppers (age 21-39) more likely to buy than older shoppers
- Upper income >>> lower income
- Western more than Eastern US
- 32% of blackberry buyers bought organic at least some of time

Mexico influences CA blackberry market

- Major shipper to US, Canada, and world-wide
- High volumes in market affect price
- Important market window remains

June > December?

Weekly Fresh Blackberry Wholesale Prices (highs) Los Angeles Terminal Market - 2011



Mexico – berry sector development

- traditionally strawberries frozen or processed
- Now also raspberries, blackberries, and blueberries,
 - ---> fresh market
 - high tunnels widely used

Mexico blackberry situation

- Fresh berry sector growing rapidly
- Total "new" berry exports ~ \$1 Billion in next 5 yrs
- Protected cropping is important

Mexico – berry sector development

- Baja California is big traditional U.S. supplier.
- move from open-field > protected (greenhouse / shade house)
- Still strawberries but other berries have shown more impressive growth
- Blackberries began in late 1980s with Brazos then switch to Tupy in 1990s.

Mexico – berry sector development

- Many small farms (< 10 ac.) on Ejido land
- Traditional crops like corn and beans not profitable
 free trade, etc.
- Berry crops recent engine for development rural areas
- Intensive production with high labor requirement
 - growers can make money on small acreage
 - exporters and US marketing cos. Finance infrastructure and provide guidance and marketing

Berry Production in Mexico

	2004			2010			2011		
	Area planted (ha)	Production (MT)	Yield (MT/ha)	Area planted (ha)	Production (MT)	Yield (MT/ha)	Area planted (ha)	Production (MT)	Yield (MT/ha)
Blueberry	60	280	4.67	402	1,059	9.99	783	6,704	10.54
Raspberry	315	3,045	10.80	1,217	14,344	16.04	1,345	21,468	16.20
Strawberr y		177,230	28.02	6,555	226,657	36.08	7,005	228,900	32.80
Blackberry	2,198	26,697	12.48	8,188	61,558	9.63	11,297	135,563	12.64
Total:	9,038	207,251		16,361	303,618		20,430	392,634	

Raspberry Production - Mexico

Top States		2011		2012 * Estimates			
	Area planted (ha)	Production (MT)	Yield (MT/ha)	Area planted (ha)	Production (MT)	Yield (MT/ha)	
Baja California	160	4,640	29	238	7,590	31.9	
Jalisco	939	13,493	14.4	1,395	22,105	15.8	
Michoacan	179	2,821	15.8	266	4,626	17.4	
Other	67	513		100	1,392		
Total:	1,345	21,467		2,000	35,713		



Source: SIAP and Aneberries
Gain Report MX 3030, USDA-FAS March 2013

Blackberry Production - Mexico

Top States		2011		2012 * Estimates			
	Area planted (ha)	Production (MT)	Yield (MT/ha)	Area planted (ha)	Production (MT)	Yield (MT/ha)	
Jalisco	389	4,357	11.8	428	5,550	13	
Michoacan	10,752	129,404	12.7	11,827	165,224	14	
Other	156	1,802		172	3,034		
Total:	1,345	135,563		12,426	173,808		



Crop	Protected Ag (tunnels) Share	Ave. Labor Reqt. (worker/ha)
Strawberry	50%	7
Raspberry	90%	7.8
Blackberry	40%	10
Blueberry	50%	7.8

Blackberry Market - Summary

- Blackberry is smallest volume berry crop but growing
- Season shipping point prices average ~ \$14
- Best market for California growers mid June > Dec
- Mexico is major berry exporter primarily December to June

Blackberry Market Overview

Mark Gaskell, Farm Advisor UCCE - San Luis Obispo