WELCOME July 20,2019 SUCCULENT CELEBRATION!



MGs: Jeanne Jones, Denise Levine, Patty Jordan, Linda Garland, Susan Duquette



Today's 2 Hour Highlights

Public Workshop Clients' Feedback - "How will I know what will grow successfully in my garden?"

Our clients want to learn more about
☐ Identification & Taxonomy
☐ Cool Season Winter Growers vs. Warm Season Growers
□ Design
☐ Soil/Potting Mixes – drainage, drainage, drainage
□ Watering
☐ Propagation, Dividing, Rejuvenating


Hands-on Demonstrations



What is a succulent? What is a cacti?

Spiral Aloe genus Aloe





Spiral Cacti genus Mammillaria



Eight Genera of Familiar Succulents





Aeoniums (a-OH-nee-ums)



Agaves (ah-GAV-ehs) Native to North America



Agave parryi

Agave colorata



Agave neomexicana

Agave victoriae-reginae



Aloes (AH-lohs)





Dudleyas



Dudleya brittonii






California Dept. Fish & Wildlife Officer prepares coastal native dudleya for replanting



Succulent Smugglers – Plant Poachers UC Santa Cruz Arboretum and Botanical Story Sept. 2018 (photo credit: Patrick Foy)



Echeveria (ech-uh-VEH-ree-ah) Hens and Chicks



Echevaria 3



Echeveria - Hens and Chicks





Euphorbia Succulents (u-FOR-bee-ah)









Euphorbia milii Succulent





Sempervivum (sem-per-VEE-vum)



Houseleeks, Hen and Chicks
Summer-dormant



A myriad of colors and leaves!



Sedum

Sedums go on and on!



Please don't walk on me.



Right Plant, Right Place

You've heard it before.... and you'll hear it again!



Before you pick up that plant..... where are you going to put it? Microclimates

- A pot inside, a hanging basket on the patio or a specimen for the front garden?
- Will this plant live in a garden bed outside? In bright sun or dappled shade? Under a grow light or on a sunny windowsill?



Outside

- Consider how large a plant can grow.... A thorny
 Agave can be a hazard when planted too close to a
 sidewalk or driveway. Pets, children and adults.
- Succulents and Cacti CAN be used as barriers.
- Look at the drainage and correct for the needs of your succulent. Group succulents in natural groupings with similar light and water requirements.
- Lawns and succulents have different needs.
- You can mix succulents and other types of plants with similar water, light and drainage needs!



Hardy Succulents for Outside



- Agaves thrive in full sun and can survive to 10 °F.
- Hens and Chicks are all frost resistant and grow in full sun to shade. Avoid over watering!
- Aloes thrive in many conditions.
- Sedums are hardy to Zone 9 (USDA hardiness zone) and make a good border plant.



- Aeoniums resemble large daisies with fleshy petal-like leaves in green, yellow, garnet....
 THRIVES in dappled shade. Frost tender.
- Sedum (stonecrop) trailing succulents with oval or bean shaped leaves. Protect from high heat and strong sun. Frost tolerant.
- Sempervivums (Hens and chicks) resemble Echeverias but rosettes have thinner, pointed leaves with a more compact spherical form. Thrive in cold climates and dislikes hot sun.



Right Plant ...Right Place

- □Soil/Drainage
- □Sun/Shade requirements
- ■Water
- □Plant habit
- □Traffic
- ☐ Hardiness zone
- ☐ Maintenance requirements



Succulents for Inside


- Jade Plant (Crassula group)
- Aloe Vera
- Echeveria (Hens and Chicks)
- Zebra Plant (Haworthia attenuata)
- Mother-in-law's tongue (Sansevieria species)



Best Succulents for Kids

Encourage a child's interest in gardening...

- Haworthia attenuata (Zebra plant)
- Kalancho tomentosa (Panda plant)
- Sedum rubrotinetum 'Pork and Beans' stonecrop
- Senecio radicans 'Fish Hooks'




Which can be great fun.






Color











Tale of a Garden

March 2014



May 2016





Containers & Growing Medium









DIY Growing Medium

UC Davis Arboretum Recipe

- 1 part ground sphagnum peat
- 1 part uniform coarse sand (no silt)
- 2.5 parts white pumice
- 1 part redwood compost

Very low in organic material.

Specialty Mix Blends

Cactus & Succulent Example: pumice, aged fir bark, aged redwood and sand



Advantages of Containers



- Drainage: Fast, no standing water
- Soil: Porous, course aggregate, low organic content
- Location: Sheltered from frost, harsh sun
- Mobility: Can be relocated with changing conditions
- Style: Size, shape, color, form to suit plants and preferred style



Vertical Gardening - Design Demo






Outdoor Vertical Propagation Containers





Planning Your Container

- KNOW YOUR PLANT(S): Research plants' needs: Water, light, exposure, drainage, fertility, eventual size.
- GROUP PLANTS with similar requirements.
- CHOOSE A CONTAINER compatible with plants' shallow roots (or modify) and design style desired.
- ARRANGE PLANTS for size and color.
- PLANT GENTLY, from tallest/largest to smallest/lowest.
- PLACE container where plants will receive appropriate light and shelter. Turn if needed to prevent elongating toward light.



Design

Location
Function
Form
Style
Color
Repetition







Considerations for Planting in the Garden

Location:

- •Higher ground: Mounds or slopes for improved drainage and frost protection.
- Morning light or shelter from hottest sun.
- •Bright light shade for Dudleyas and other plants from coastal areas.
- •Generally, at least 3 hours of sun or bright light to avoid elongation.
- •Fast-draining soil. Plant rosettes at an angle to allow centers to drain.
- •Shelter from rain during dormancy (Best if bright, dry, and cool.)

Function:

- •Structure/"bones", filling middle ground, ground cover?
- Near parking, path, or play area? No sharp points please!



Location/Function/Scale: Near paths? Foot traffic? Small tight area?



Style

Dense, varied, colorful

Open, airy, serene









Plan ahead
or
Plan to redo!



Maintenance How Do I Take Care of This Thing?

- The positive is growing succulents requires very little maintenance!
- Watering & Fertilizing
- Light (Read plant labels, reference literature)
- IPM snails, slugs most common
- Grooming
- Re-potting



Self Propagation – plant does it on its own

Air Rooting



Offsets



Are You Ready? Vegetative Plant Propagation

- ✓ Pots
- ✓ Succulent-Cactus Potting Mix for Rooting
- □ Tools
 - + Gloves
- Disinfect
- Rubbing Alcohol

or

Mix 1 part bleach + 9 parts water





Select Healthy Cuttings

Shoots, Stems

- Tip cuttings 2- to 6-inch piece of stem with terminal bud
- Medial cuttings cut above & below nodes("eyes") with axial buds

Leaves

- Whole leaf with petiole or without
- Leaf section



Leaf





Propagation from Leaves

- Let leaf dry out in shady location 2 7 days
 Optional Dip basal end in rooting hormone
- Lay leaf on top of moist soil/potting mix
- Place in warm airy location, keep soil moist & mist leaves
- Small roots appear and new succulent plant will appear at base
- Plant being careful not to disturb roots, old leaf can be removed
- Reduce watering as plant develops



Propagation of Stems - Demo

- Let cutting dry out in shady location
 Cut ends need 1 2 days drying time
 Optional Dip cut end in rooting hormone
- Plant in moist soil/potting/rooting mix
- Place in warm airy location, bright indirect light
- Mist as needed to keep soil mix slightly moist
- Mist leaves
- Reduce watering as plant develops roots



Additional Prop. Techniques

Layering

- Tip layering
- Simple layering
- Compound layering

Other

- Stolons or runners (Spider plants)
- Offsets (rosetted succulent types)



UC MG WEBSITE NAVIGATION

Go to UCMG websit http://napamg.ucanrul

For more research based gardening information from University of California Go to Gardening Resources

For slides and references for this workshop and other past events

Go here



Each link opens a new page with more links. Just click on the items you'd like to investigate

TAKE TIME TO EXPLORE ALL THE LINKS ON OUR WEBSITE
WE HAVE LOTS TO OFFER!



References

Books

- Brenzel, Kathleen, Ed. <u>The New Sunset Western Garden Book</u>, Time Home Entertainment, 2012.
- Baldwin, Debra Lee. <u>Designing with Succulents</u> Timber Press, Portland, OR, 2007.
- Kelaidis, Gwen Moore. <u>Hardy Succulents</u>, Storey Publishing
- Schulz and Kapitany, Succulent, Care and Health
- Silver, The Bold Dry Garden
- Sunset Easy-Care Succulents, December 2017
- Sunset Western Garden, September 27, 2012 Edition

Websites

- succulentguide.com
- succulent-plant.com
- debraleebaldwin.com
- http://ucanr.edu/blogs/blogcore/postdetail.cfm?postnum=23262
- http://sonomamg.ucanr.edu/Top Plants Category Parent/Succulents/
- http://acmg.ucanr.edu/succulents/
- http://ucce.ucdavis.edu/universal/printedprogpageshow.cfm?pagenum=6142&progkey=2080&county=5576

A list from the UC Botanical Garden:

- http://ucbglcs.blogspot.com
- https://debraleebaldwin.com/echeveria-varieties-labeled/
- https://shopsucculents.com/pages/succulent-plant-types