Taxation Issues associated with the Rim Fire

Larry Camp RPF No. 1698 October 17, 2013



DISCLAIMER

Today's discussion is educational, NOT legal or accounting advice, since the facts and circumstances of each taxpayer's individual situation need to be taken into consideration for an exact application of the tax law.

Civics 101

- Legislation Congress writes and the President signs into law the Internal Revenue Code or IRC. (Title 26 of U.S. Codes)
- Administration The IRS interprets the Code through regulations, revenue rulings, private letter rulings, technical advice memoranda, et al.
- The Courts Cases may be brought by taxpayers in either Tax Court, District Court, or the Court of Claims.

Taxpayers may initiate court actions after audit or after they have exhausted all other means of issue resolution with the IRS.

Ownership Purposes

Why do you own the property?

- Are you in the trade or business of buying and selling timber?
- Are you holding the property primarily for investment purposes?
- Do you use the property primarily for personal use?

Ownership Purposes (cont.)

Your ownership purpose is important as it can affect the amount and type of tax you pay as well as the deductions you can take.

Keeping Records

- Management information/plans including photos
- Accounting records
 - Shoebox, journal, journal with accounts
- Form T Timber (available at www.IRS.gov)

These are important because they help you to document your ownership activities and income and expenses.

Form T Forest Activities Schedule

			es Schedule		OMB No. 1545-0007
Pley, December 2005) Department of the Treasury	► Attach to your tax		► See separate		Attachment
nternal Revenue Service	For tax year endir	9	, 20		Sequence No. 117
Namejoj za shovin on return					identifying number
Part I Acquisition	one				<u> </u>
1 Name of block an	d title of account				
2 Location of proper	rty (by legal subdivisions or ma	p surveys)			
3a Name and address	s of seller or person from whor	n property w	vas acquired		b Date acquired
D F	n cash Interest-bearing notes				:
Sa Amount of other of	consideration				
b Explain the nature	of other consideration and ho	w you deter	mined the amount	shown on line 5a).
6 Legal expenses					•
7 Cruising, surveying	g, and other acquisition expens	ies			
8 Total cost or other	r basis of property. Add lines 4	a through 7			•
	r basis of property. Add lines 4 cost or other basis on books:	Ust	Humber of units	Contorother	. Total cost or other basis
Allocation of total Forested land ,	cost or other basis on books:	Ust Acre	 	Contorother	
Allocation of total Forested land ,	cost or other basis on books:	Ust		Contorother	
Allocation of total Forested land , Other unimproved	cost or other basis on books:	Ust Acre		Contorother	
9 Allocation of total a Forested land . b Other unimproved c improved land (de-	cost or other basis on books:	Acre Acre		Contorother	
9 Allocation of total a Forested land b Other unimproved o improved land (de d Merchaniable tim of merchaniable tim	cost or other basis on books:	Acre Acre		Contorother	
9 Allocation of total a Forested land, b Other unimproved c Improved land (de d Merchaniable time of merchaniable is acquisition date (s)	cost or other basis on books: land	Acre Acre		Contorother	
9 Allocation of total a Forested land , b Other unimproved o improved land (de d Mencharistic time of menchanistic time 1.01-3(9), Dotals made for purpose	cost or other basis on books: land . scribe) >	Acre Acre		Contorother	
Allocation of total Forested land , Other unimproved improved land (de improved land) Merchantable that of merchantable is acquisition date (s. 1.01–3(q), Dotal) made for purpose	cost or other basis on books: land	Acre Acre		Contorother	
9 Allocation of total a Forested land b Other unimproved c improved land (de d Merchantable tim of merchantable i acquisition date (s) 1.011-3(g), Dotati made for purpose be available if you	cost or other basis on books: land	Acre Acre		Contorother	
9 Allocation of total a Forested land b Other unimproved improved land (de d Merchantable th acquisition date (d 1.01-3(q), Data) made for purpose be available if you e Premerchantable i	cost or other basis on books: land	Acre Acre		Contorother	
9 Allocation of total a Forested land b Other unimproved d Improved land (de d Merchantable th acquisition date (s 1.01-3(g), Datal made for purpose be available if you e Premerchantable i	cost or other basis on books: land	Acre Acre		Contorother	
9 Allocation of total a Forested land b Other unimproved c Improved land (de d Merchantable tim of merchantable i acquisition date (e) 1.011-3(9). Details made for purpose be available if you e Premerchantable i here only if it is a	cost or other basis on books: land	Acre Acre		Contorother	
9 Allocation of total a Forested land b Other unimproved c Improved land (de d Merchantable that of merchantable it acquisition date (s) 1.011-3(9). Details made for purpose be available if you e Premerchantable it here only if it is a value of the land. f Improvements (ist	cost or other basis on books: land	Acre Acre		Contorother	
9 Allocation of total a Forested land b Other unimproved c improved land (de d Merchantable tim of merchantable tim of merchantable tim of purpose be available if you e Premerchantable if you e Premerchantable file of the land. I improvements (list	cost or other basis on books: land	Acre Acre		Contorother	
9 Allocation of total a Forested land b Other unimproved o Improved land (de d Merchantable that of merchantable that of merchantable that of merchantable that of merchantable the augustition date (e) 1.011-3(9). Details made for purpose be available if you e Premerchantable there only if it is a value of the land. f Improvements (ist	cost or other basis on books: land	Acre Acre		Contorother	
9 Allocation of total a Forested land b Other unimproved c improved land (de d Merchantable tim of merchantable tim of merchantable tim of purpose be available if you e Premerchantable if you for the land. Improvements (iss	cost or other basis on books: land	Acre Acre		Contorother	
9 Allocation of total a Forested land b Other unimproved c improved land (de d Merchantable tim of merchantable tim of merchantable tim of purpose be available if you e Premerchantable if you for the land. Improvements (iss	cost or other basis on books: land	Acre Acre		Contorother	
Allocation of total Forested land The Other unimproved Improved land (de Merchantable that of merchantable that of merchantable that of merchantable that of merchantable if you add for purpose be available if you Premerchantable if you Premerchantable if improvements (issued) Improvements (issued)	cost or other basis on books: land	Acre Acre		Contorother	

IRC Code Sections that May Affect You

- Casualty losses, thefts, condemnations - IRC § 165
- Involuntary Conversions IRC § 1033
- Reforestation IRC § 194
- Cost-share payments IRC § 126

Casualty Losses and do you have one?

Regulation §1.165-7. Casualty losses. - (a) In general. - (1) Allowance of deduction. . . . any loss arising from fire, storm, . . . or other casualty is allowable as a deduction under section 165(a) for the taxable year in which the loss is sustained. The manner of determining the amount of a casualty loss allowable as a deduction . . . is the same whether the loss has been incurred in a trade or business or in any transaction entered into for profit, or whether it has been a loss of property not connected with a trade or business and not incurred in any transaction entered into for profit.

Concept of Basis

Basis is the accounting term for what did something cost.

Can be adjusted for depreciation, depletion, or additional capital expenditures.

Why is basis or adjusted cost important for Casualty Losses?

The Potential Bad News

- Casualty losses are limited to the lower of the adjusted basis of the property or the decrease in fair market value caused by the casualty.
- Concept of Single Identifiable Property (SIP)
- Usually, insect attacks that kill trees are not considered to be a casualty loss.

Casualty Losses cont.

 Death of trees and seedlings from drought generally not qualified as a casualty loss.

How to calculate a Casualty Loss

- For smaller tracts, where all the timber is damaged, multiply the Adjusted Depletion rate of the timber times the lost timber volume. Larger SIP's use the change in Fair Market Value FMV before and after the casualty. Both approaches are subject to the adjusted basis limitation!
- Field Directive on Timber Casualty Losses -- April 2004.

IRS Publication 547



Publication 547 Cat. No. 15090K

Casualties, Disasters, and Thefts

For use in preparing **2012** Returns



Get forms and other Information faster and easier by: Internet IRS.gov

Contents

Reminders									•					. 1
Introduction														. 1
Casualty														. 2
Theft						00								. 3
Loss on Deposits	S													. 3
Proof of Loss .														. 4
Figuring a Loss											•	•		. 4
Deduction Limits	•													. 7
Figuring a Gain														10
When To Report Losses	G	a	in	S	a	ni	d							13
Disaster Area Lo	S	se	s											13
How To Report G	ia	ir	IS	a	n	d	L	0	SS	e	s	*		15
How To Get Tax I	Н	el	p		*								S.	16
Index														18

Reminders

Future developments. For the latest information about developments related to Publication 547, such as legislation enacted after it was published, go to www.irs.gov/pub547.

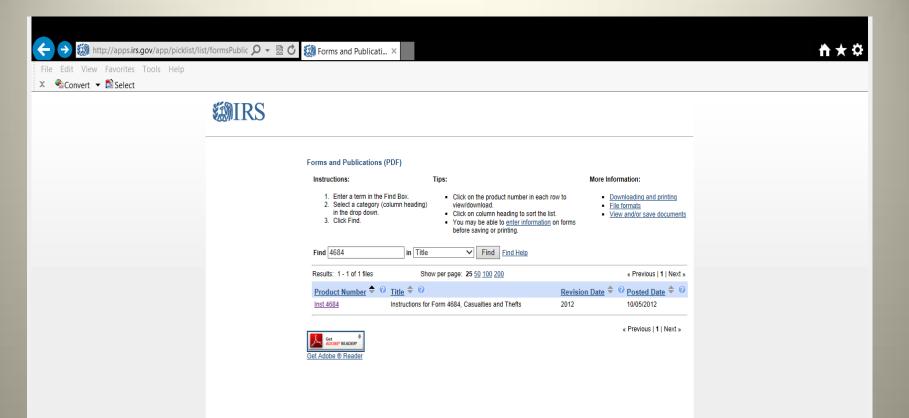
Photographs of missing children. The Internal Revenue Service is a proud parther with the National Center for Missing and Exploited Children. Photographs of missing children selected by the Center may appear in this publication on pages that would otherwise be blank. You can help bring these children home by looking at the photographs and calling 1-800-THE-LOST (1-800-843-5678) if you recognize a children.

Introduction

This publication explains the tax treatment of casualities, thefts, and losses on deposits. A casually occurs when your property is damaged as a result of a disaster such as a storm, fire, car accident, or similar event. A theft occurs when someone steals your property. A loss on deposits occurs when your financial institution becomes insolvent or bankryour to reach the comes insolvent or bankryour to the comes insolvent or bankryour the comes in the casual through the case of the

This publication discusses the following top-

- Definitions of a casualty, theft, and loss on
- How to figure the amount of your gain or loss.
- How to treat insurance and other reimbursements you receive.
- The deduction limits.
- · When and how to report a casualty or theft.
- · The special rules for disaster area losses.



Example of a search at www.irs.gov for forms, publications, and other documents.

2012

Instructions for Form 4684

Casualties and Thefts

Section references are to the Internal Revenue Code unless otherwise noted.

General Instructions

Future Developments

For the latest information about developments related to Form 4684 and its instructions, such as legislation enacted after they were published, go to www.irs.gov/form4684.

Purpose of Form

Use Form 4684 to report gains and losses from casualties and thefts. Attach Form 4684 to your tax return.

Losses You Can Deduct

You can deduct losses of property from fire, storm, shipwreck, or other casualty, or theft (for example, larceny, embezzlement, and robbery).

If your property is covered by insurance, you must file a timely insurance claim for reimbursement of your loss. Otherwise, you cannot deduct the loss as a casualty or theft loss. However, the part of the loss that is not covered by insurance is still deductible.

Related expenses. The related expenses you have due to a casualty or theft, such as expenses for the treatment of personal injuries or for the rental of a car, are not deductible as casualty or theft losses.

Costs for protection against future casualties are not deductible but should be capitalized as permanent improvements. An example would be the cost of a levee to stop flooding.

Losses You Cannot Deduct

- Money or property misplaced or lost.
- Breakage of china, glassware, furniture, and similar items under normal conditions.
- Progressive damage to property (buildings, clothes, trees, etc.) caused by termites, moths, other insects, or disease.

Gain on Reimbursement

If the amount you receive in insurance or other reimbursement is more than the cost or other basis of the property, you have a gain. If you have a gain, you may have to pay tax on it, or you may be able to postpone the gain.

Do not report the gain on damaged, destroyed, or stolen property if you receive property that is similar or related to it in service or use. Your basis in the new property is the same as your basis in the old property.

Any tangible replacement property held for use in a trade or business is treated as similar or related in service or use to property held for use in a trade or business or for investment if:

- The property you are replacing was damaged or destroyed in a disaster, and
- The area in which the property was damaged or destroyed was declared by the President of the United States to warrant federal assistance because of that disaster.

Generally, you must recognize the gain if you receive unlike property or money as reimbursement. But you generally can choose to postpone all or part of the gain if, within 2 years of the end of the first tax year in which any part of the gain is realized, you purchase:

- Property similar or related in service or use to the damaged, destroyed, or stolen property, or
- A controlling interest (at least 80%) in a corporation owning such property.

The replacement period is 5 years, instead of 2 years, if the property was located in the:

- Hurricane Katrina disaster area (which includes the states of Alabama, Florida, Louisiana, and Mississippi) and that property was converted after August 24, 2005, as a result of Hurricane Katrina, but only if substantially all of the use of the replacement property is in that disaster area.
- Kansas disaster area (as defined in Pub.
 4492-A, Information for Taxpayers Affected
 by the May 4, 2007, Kansas Storms and
 Tornadoes) and that property was converted
 after May 3, 2007, as a result of the storms
 or tornadoes, but only if substantially all of
 the use of the replacement property is in that
 disaster area.
- Midwestern disaster areas (as defined in Pub. 4492-B, Information for Affected Taxpayers in the Midwestern Disaster Areas) and that property was converted on or after the applicable disaster date as a result of severe storms, tomadoes, or flooding, but only if substantially all of the use of the replacement property is in those disaster

To postpone all of the gain, the cost of the replacement property must be equal to or more than the reimbursement you received for your property. If the cost of the replacement property is less than the reimbursement received, you must recognize the gain to the extent the reimbursement exceeds the cost of the replacement property. If the replacement property or stock is acquired from a related person, gain generally cannot be postponed by:

Department of the Treasury Internal Revenue Service

- Corporations (other than S corporations),
- Partnerships more than 50% owned by one or more corporations (other than S corporations), or
- All other taxpayers, unless the aggregate realized gains on the involuntarily converted property are \$100,000 or less for the tax year. This rule applies to partnerships and S corporations at both the entity and partner or shareholder level.

For details, see section 1033(i).

For details on how to postpone the gain, see Pub. 547, Casualties, Disasters, and Thefts.

If your main home was located in a disaster area and that home or any of its contents were damaged or destroyed due to the disaster, special rules apply. See <u>Gains</u> Realized on Homes in Disaster Areas later.

When To Deduct a Loss

Deduct the part of your casualty or theft loss that is not reimbursable in the tax year the casualty occurred or the theft was discovered. However, a disaster loss and a loss from deposits in insolvent or bankrupt financial institutions may be treated differently. See Disaster Losses and Special Treatment for Losses on Deposits in Insolvent or Bankrupt Financial Institutions later.

If you are not sure whether part of your casualty or theft loss will be reimbursed, do not deduct that part until the tax year when you become reasonably certain that it will not be reimbursed.

If you are reimbursed for a loss you deducted in an earlier year, include the reimbursement in your income in the year you received it, but only to the extent the deduction reduced your tax in an earlier year.

See Pub. 547 for special rules on when to deduct losses from casualties and thefts to leased property.

Disaster Losses

A disaster loss is a loss that occurred in an area determined by the President of the United States to warrant federal disaster assistance. It includes a major disaster or emergency declaration. A list of areas warranting public or individual assistance (or both) is available at the Federal Emergency Management Agency (FEMA) website at www.fema.gov.

Oct 03, 2012 Cat. No. 12998Z

Form **4684**

Casualties and Thefts

OMB No. 1545-0177

► Information about Form 4684 and its separate instructions is at www.irs.gov/form4684.

► Attach to your tax return.

► Use a separate Form 4684 for each casualty or theft.

2012 Attachment Sequence No. 26

Department of the Treasury Internal Revenue Service Name(s) shown on tax return

Identifying number

SECTION A—Personal Use Property (Use this section to report casualties and thefts of property not used in a trade or business or for income-producing purposes.)

1	Description of properties (show type, location, and date ac the same casualty or theft.	quirec	for each pro	perty).	Use a	sepa	ate l	ine i	for e	ach	prop	erty lost or	damaged
	Property A												
	Property B												
	Property C												
	Property D												
			Properties										
			Α	Fet.		В					C		D
2	Cost or other basis of each property	2											
3	Insurance or other reimbursement (whether or not you												
	filed a claim) (see instructions)	3											
	Note: If line 2 is more than line 3, skip line 4.												
4	Gain from casualty or theft. If line 3 is more than line 2, enter the difference here and skip lines 5 through 9 for that column. See instructions if line 3 includes insurance or other reimbursement you did not claim, or you received payment for your loss in a later tax year.	4											
5	Fair market value before casualty or theft	5											
6	Fair market value after casualty or theft	6											
7	Subtract line 6 from line 5	7											
8	Enter the smaller of line 2 or line 7	8											
9	Subtract line 3 from line 8. If zero or less, enter -0	9											
0	Casualty or theft loss. Add the amounts on line 9 in column	s Ath	rough D .		10 40		-	20	20 2	2 2	- 40	10	
1	Enter the smaller of line 10 or \$100			20		20 20					2	11	
2	Subtract line 11 from line 10	000 0000	00 E 00 00 00	50 KG	or vi	20 O	810	900 801	00 00 e	0.0	20	12	
	Caution: Use only one Form 4684 for lines 13 through 18.												
3	Add the amounts on line 12 of all Forms 4684	E 91	0.00.00		n n	71 7	200	1	71 9	1 8	- 20	13	
4	Add the amounts on line 4 of all Forms 4684	18				10.7						14	
5	If line 14 is more than line 13, enter the difference here as complete the rest of this section (see instructions).		Schedule D.	Oo not		} .	20			9 8		15	
	If line 14 is less than line 13, enter -0- here and go to line												
	If line 14 is equal to line 13, enter -0- here. Do not complete.					1						10000	
			0 0 0 0					18	¥0 ¥	10 10	100	16	
7	Enter 10% of your adjusted gross income from Form 1040, instructions	line 3	8, or Form 10	40NR,	line 3	87. Est	ates	and	trus	ts,	see	17	
8	Subtract line 17 from line 16. If zero or less, enter -0 Also Form 1040NR, Schedule A, line 6. Estates and trusts, enter return											18	

	4684 (2012) (s) shown on tax return. Do not enter name and identifying number		nt Sequence No. 2 other side.			Ident	tifying nu	mber	Page		
						200000					
	TION B—Business and Income-Producing P										
	Casualty or Theft Gain or Loss (Use a s										
19	Description of properties (show type, location, and date as from the same casualty or theft.	duired for	r each property).	Use a separa	te line f	or each pro	perty los	t or damage	id		
	Property A										
	Property B										
	Property C										
	Property D Properties										
		-	A	В	p		D				
20	Cost or adjusted basis of each property	20				С					
	Insurance or other reimbursement (whether or not you	-									
21	filed a claim). See the instructions for line 3. Note: If line 20 is more than line 21, skip line 22.	21									
22	Gain from casualty or theft. If line 21 is more than line 20, enter	100									
	the difference here and on line 29 or line 34, column (c), except	118									
	as provided in the instructions for line 33. Also, skip lines 23	1000									
	through 27 for that column. See the instructions for line 4 if line 21 includes insurance or other reimbursement you did not	000									
	claim, or you received payment for your loss in a later tax year	22									
23	Fair market value before casualty or theft	23									
24	Fair market value after casualty or theft	24									
25	Subtract line 24 from line 23	25									
26	Enter the smaller of line 20 or line 25	26									
	Note: If the property was totally destroyed by casualty or lost from theft, enter on line 26 the amount from line 20.										
27	Subtract line 21 from line 26. If zero or less, enter -0-	27									
28	Casualty or theft loss. Add the amounts on line 27. Enter t						28				
ar	Summary of Gains and Losses (from se	parate	Parts I)			asualties or th		(c) Gains			
	(a) Identify casualty or theft Property (as using section of the property (as used to repair the property (as used to repair to the property (as used to repair the property (as used to repai							casualties o includible in			
	Casualty or Theft	of Prop	erty Held Or	ne Year or					10		
29				())				
	1	Name -				()				
	Totals. Add the amounts on line 29	1 5 5 5	2 20 St. Charles	())		_		
31	Combine line 30, columns (b)(i) and (c). Enter the net gain not otherwise required, see instructions	or (loss) he			If Form		31				
32	Enter the amount from line 30, column (b)(ii) here. Individuals, ent						100				
	(Form 1040), line 28, or Form 1040NR, Schedule A, line 14, and e A (Form 1040), line 23, or Form 1040NR, Schedule A, line 9. Estat						1				
	Casualty or Theft o						32		_		
33				e man on	e i ea		33				
34	Castally of their gams north Form 4737, line 32	30.30		()	(30)		_		
54	% <u></u>			Ċ)	()		_		
35	Total losses. Add amounts on line 34, columns (b)(i) and (b))(ii)	35	()	()		50000		
	Total gains. Add lines 33 and 34, column (c)			9 09 07 07 0		100 100 100	36		T		
37	Add amounts on line 35, columns (b)(i) and (b)(ii)						37				
38	If the loss on line 37 is more than the gain on line 36:						75				
	Combine line 35, column (b)(i) and line 36, and enter the n	et gain or others, en	loss) here. Partr ter this amount of	erships (exce on Form 4797	pt elect line 14	ing large . If Form	38a				
	partnerships) and S corporations, see the note below. All 4797 is not otherwise required, see instructions.		Enter the amount from line 35, column (b)(ii) here. Individuals, enter the amount from income-producing property or								
8	4797 is not otherwise required, see instructions	ials, enter	the amount from	m income-pro	ducing						
a	4797 is not otherwise required, see instructions. Enter the amount from line 35, column (b)(ii) here. Individe Schedule A (Form 1040), line 28, or Form 1040NR, Schedule an employee on Schedule A (Form 1040), line 23, or Forn	ule A, line 1040NR	14, and enter th Schedule A, lin	e amount fron e 9. Estates a	n prope ind trus	rty used as ts, enter on					
8	4797 is not otherwise required, see instructions. Enter the amount from line 35, column (b)(ii) here. Individu Schedule A (Form 1040), line 28, or Form 1040NR, Schedule A (Form 1040).	ule A, line n 1040NR is (except	 and enter th Schedule A, lin electing large p 	e amount fron e 9. Estates a artnerships) a	n prope ind trus	rty used as ts, enter on					
t	4797 is not otherwise required, see instructions: Enter the amount from line 35, column (b)(ii) here. Individ. Schedule A (Form 1040), line 28, or Form 1040NR, Sched an employee on Schedule A (Form 1040), line 23, or Forn the "Other deductions" line of your tax return. Partnership, enter on Tell the note below. Electing large partnerships, enter on Tell the loss on line 37 is less than or equal to the gain on line.	ule A, line n 1040NR is (except form 1065 36, combin	14, and enter th , Schedule A, lin electing large po -B, Part II, line 1 ne lines 36 and 37	e amount from e 9. Estates a artnerships) a 1 7 and enter he	n prope ind trus ind S co e. Partn	rty used as ts, enter on orporations,	38b				
t	4797 is not otherwise required, see instructions. Enter the amount from line 35, otherm (b)(4) here. Individ. Schedule A (Form 1040), line 28, or Form 1040NR, Sched an employee on Schedule A (Form 1040), line 23, or Form the "Other deductions" line of your tax return. Partnership, see the note ballow: Electring large partnerships, enter or if if the loss on line 37 is less than or equal to the gain on line (except electring large partnerships, see the note below. All of blow. All of the second large partnerships, see the note below. All of the second electric large partnerships, see the note below. All of the second large large partnerships, see the note below. All of the second large lar	ule A, line n 1040NR is (except form 1065 36, combir thers, ente	14, and enter th , Schedule A, lin electing large p -B, Part II, line 1 ne lines 36 and 3 or this amount on	e amount fron e 9. Estates a artnerships) s 1 7 and enter hei Form 4797, lir	n prope ind trus ind S co e. Partn	rty used as ts, enter on orporations,					
t	4797 is not otherwise required, see instructions: Enter the amount from line 35, column (b)(ii) here. Individ. Schedule A (Form 1040), line 28, or Form 1040NR, Sched an employee on Schedule A (Form 1040), line 23, or Forn the "Other deductions" line of your tax return. Partnership, enter on Tell the note below. Electing large partnerships, enter on Tell the loss on line 37 is less than or equal to the gain on line.	ule A, line n 1040NR is (except form 1065 36, combin thers, ente or line 39 c	14, and enter th, Schedule A, lin electing large p- -B, Part II, line 1 ne lines 36 and 37 or this amount on an Form 1065, Sc	e amount from e 9. Estates a artnerships) s 1 7 and enter her Form 4797, line chedule K, line	n prope ind trus ind S co e. Partn	rty used as ts, enter on orporations,	38b				

Example

- Land and Timber Purchased 1978 100 acres @ \$ 300 acre Total Cost \$ 30,000
- Allocate Land \$ 20/acre -- Total land value \$ 2,000
- Allocate Improvements such as Roads \$ 5/acre -- Total Improvement value \$ 500
- Merch. Timber PP & DF @ 5Mbf/ac
 \$ 55/Mbf Total Timber value \$ 27,500

- Allocate Premerchantable timber \$ 0/acre
- Allocate Reproduction \$ 0/acre
- Assume 3% growth for 35 years for example Total Harvest Volume is 10 Mbf/ac

Change in Fair Market Value

- 2013 FMV **Before** fire value
 10 Mbf @ \$ 250/Mbf x 100 acres = \$ 250,000
- 2013 FMV After fire value
 10 Mbf @ \$ 150/Mbf x 100 acres = \$ 150,000

Tentative Loss Based on Difference in Fair Market Value Before and After Fire

Before Value less After Value \$ 100,000.

Loss is limited by the Lower of Adjusted Basis or Difference in Fair Market Value = \$27,500

with no loss for any reproduction or premerchantable timber.

Assuming Salvage of Timber

Sale of Delivered Logs IRC § 631(a)

```
Harvest 1,000 Mbf at $ 150/Mbf stumpage
Net sale Income = $ 150,000
Potential Capital Gain $ 150,000 – Timber
Basis $ 27,500 = $ 122,500
```

Potential Capital Gains marginal rate = 15% versus Potential Ordinary income marginal rate = 25% Potential Tax
 Difference = \$ 12,250

- FMV January 1, 2013 \$ 230/Mbf
- FMV October 1, 2013 \$ 150/Mbf
- Ordinary Income Loss
 10 Mbf @\$ 80/Mbf x 100 acres
 = \$ 80,000

Process is slightly different if selling stumpage with the mill responsible for harvesting.

Involuntary Conversion IRC § 1033

- Purpose: to permit a taxpayer to avoid paying gain on property that is disposed of involuntarily.
- An involuntary conversion occurs when property is destroyed, stolen, or condemned for public use. Destruction is often synonymous with a casualty such as a fire or wind storm but it need not be sudden.

Involuntary Conversion cont.

- Allows for reinvestment of income generally within a 2 year time period.
- Replacement property must be similar in nature
 - Reforestation on timberland owned by the taxpayer
 - Buying additional land for replanting
 - Acquisition of standing timber
 - Acquisition of timberlands

Reforestation

- IRC § 194(3) defines reforestation costs to include site preparation costs, seedling costs and labor and tool expense.
- Treas. Reg. 1.611-3(a) and Revenue Ruling 75-467 reforestation costs are to be capitalized.
 - However, beginning in the fall 2004, IRC § 194(b) generally permits a deduction of up to \$ 10,000 for reforestation expenses per Qualified Timber Property (QTP).

Reforestation cont.

- Additional reforestation expenditures generally amortizable over 7 years (84 months) under IRC § 194(a)
- What is a QTP? Property ≥ 1 acre used for growing production of timber products under IRC § 194(c)(1) &Treas. Reg. § 1.194-3(a).
- Does not include ornamental trees including Christmas trees.
- Must make a timely election.

Reforestation cont.

- Cost share payments are not includable for purposes of IRC § 194 unless included in gross income. IRC § 194(c)(3)(B)
- Must keep data to track the location and costs of each plantation.

Cost Share Payments

- Treatment of Cost Share payments under programs like CFIP, EQUIP, WHIP are generally includable as gross income under provisions of IRC § 126 and Treas. Reg. § 16A.126-1.
- A portion of the income can be excluded under the provisions of Treas. Reg. § 16A.126-1 and 2.

Other Things to Remember

- When you do have a timber sale, you are allowed to deduct the direct timber sale expenses from the proceeds.
- The tax laws and regulations change remember to stay current.

References & Resources

- www.irs.gov
- www.timbertax.org a good nongovernment site sponsored by USFS, Univ. Georgia, American Tree Farm System
- www.fs.fed.us/spf/coop USDA Forest Service tax publications
- Cooperative Extension Services

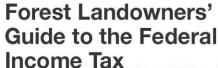
Agricultural Handbook 731 Forest Landowners' Guide to the **Federal** Income Tax (February 2013) Available from www.timbertax.org




United States Department of

Forest Service

No. 731





- Field Directive on Timber Casualty Losses
- April 16, 2004 from Bobby E. Scott /s/ Bobby E. Scott Industry Director Natural Resources and Construction
- Exhibit A Timber Casualty Losses Audit
 Guideline
 Exhibit B Issue Paper on the Valuation of a Single Identifiable Property

Questions?